

Mondo Soho.

Mondo by buro ergonomics at work®

buroseating.com

Mondo Soho. Eye-catchingly elegant.

Our elegant Mondo Soho desk chair is so much more than just charming curves. Behind the good looks is one seriously comfortable office chair. The Mondo Soho has your back with its strong 5-star base, easily adjustable seat height, smooth swivel action, and castors. It's ready to glide into action in your meeting room, touchdown workspace, or home office.

Key Features & Benefits.

160A-M2 Soho Light Grey160A-M3 Soho Black







ADJUSTABLE SEAT AND BACK Free floating or lockable seat and backrest angle.

mondo

International Standards.

The Mondo Soho is supported by the following Internationally recognised standards:

Certified ANSI/BIFMA x5.1-2017 General-Purpose Office Chairs

Features.

- Adjustable seat height
- Synchronised adjustable seat and back rest angle
- Fixed armrests

Specifications. (mm)

 Overall
 630w / 575d / 970h

 Back
 480w / 540h

 Seat
 450w / 480d

 Seat Height
 430-520h

 Arm Height
 620-710h

Carton Dimensions.

Width	280
Height	680
Length	590
Weight	10.6 kg

Upholstery.





Quality Assurance and Accreditations.

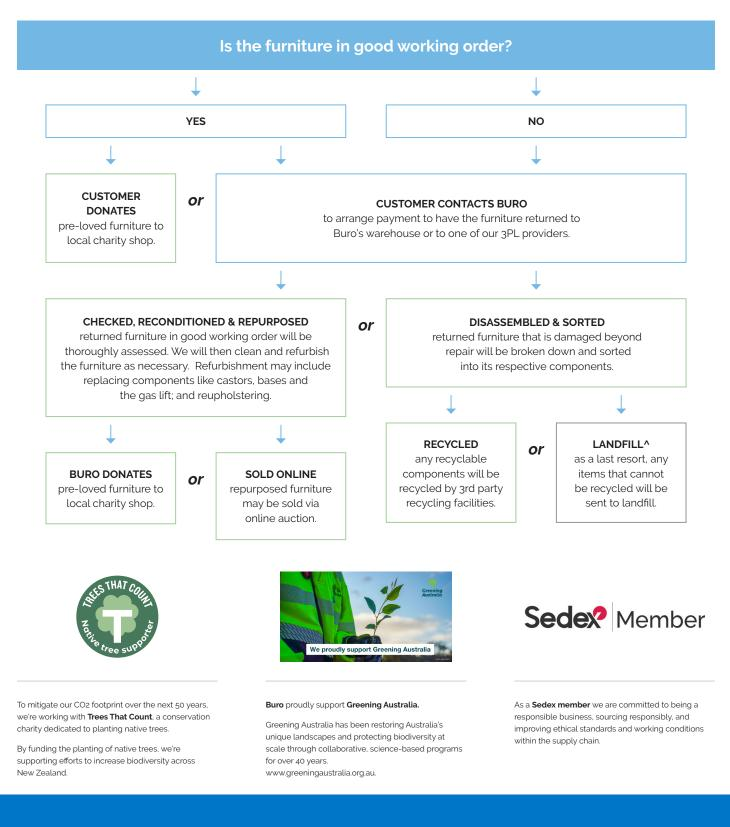


¹6 Yr Guarantee: Excludes upholstery. ²Fabric: Same day dispatch. General: Guarantee conditions apply, please see buroseating.com. For indent purchases (non stock orders) conditions may apply, please see buroseating.com for definitions & conditions. In the interests of product development, Buro reserves the right to alter product specifications & features without notice.



Buro Product Stewardship Programme.

We encourage repurposing and recycling of pre-loved office furniture to reduce our impact on the environment. When a customer has Buro furniture^{*} that they wish to dispose of, we apply the following steps to determine the most appropriate method.

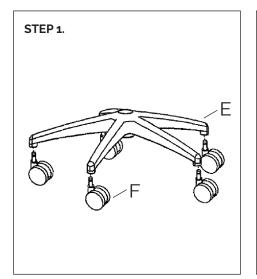


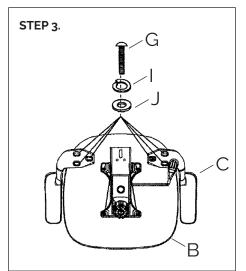
[•]Qualifying furniture must be Buro branded product (Buro Seating, Konfurb, Mondo), or a partner exclusive brand. [•]Many of our products are GREENGUARD certified for safe emission levels. This reduces the environmental impact when sending any components to landfill.

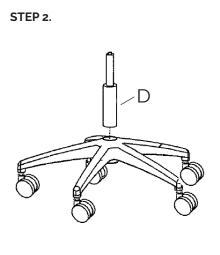
Assembly, Operating **& Maintenance Instructions**

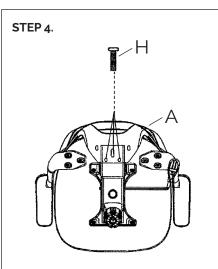
Remove all items from the carton. Verify all pieces before assembly.

MONDO SOHO CHAIR













PREVENTATIVE MAINTENANCE & WARNING!

- · Use this product only for seating one person at a time.
- · Do not use this chair as a step stool/ladder
- Do not sit on any part of the chair except the seat
- · Do not use this chair on uneven floor surfaces
- Do not interfere with the operating of the gas lift.
- Do not use chair unless all bolts, screws and knobs are tight. At least every six months check all bolts, screws and knobs to ensure they are tight.
- · If any parts are missing, broken, damaged or worn do not use the product until repairs are made using factory authorised parts.
- Dispose of packaging properly. Plastic bag is not a toy.
- · Do not use plastic bag as a head covering as it may cause suffocation.
- · Failure to follow these warnings could result in serious iniury.

mondo

PART LIST

KEY	QTY	DESCRIPTION
А	1	Backrest
В	1	Seat
С	2	Armrests
D	1	Gaslift
Е	1	5 Star base
F	5	Castors
G	6	Armrest Screws (M6*45mm)
Н	3	Back Screws (M8*20mm)
I	6	Spring Washer
J	6	Flat Washer
К	1	Allen Key

ASSEMBLY VIDEO

Scan here with your smart phone to watch our assembly video.



CARE & MAINTENANCE

GENERAL CARE

- To maintain the appearance of non-upholstered parts wipe the surface with a clean cloth dampened with a mild detergent solution.
- · Do not remove any parts for separate cleaning.
- \cdot Do not saturate the fabric or interior with water or other cleaning liquids.
- Do not shampoo clean.
- · Do not clean with hot water extraction machine.
- Do not clean with onsite drycleaning machine.
- Protect from direct sunlight, heat and weather.

FABRIC/MESH UPHOLSTERY CARE

- · Wipe with a clean cloth dampened with a mild upholstery detergent solution.
- · A soft bristle brush may be used to remove ingrained soil.
- Spot clean as above.
- Treat spills and stains as soon as possible.
- · Persistent stains may require treatment by a professional cleaner.
- May be cleaned with dry powder cleaners. · Allow to dry thoroughly before reuse.

UPHOLSTERY & FOAM SPECS*

FOAM

Flame Resistant: Ca117 Section A Part I & Section D Part II UPHOLSTERY: FABRIC

Flame Resistance: Ca117 Section E Class I

*This applies only to standard Mondo stock. Any customer specified upholstery may not meet these specifications.

